Minimal Permissions for OG Credentials

Last Modified on 06/06/2025 3:16 pm EDT

Question

What are the minimum permissions needed for OnGuard Credentials?

Answer

- 1. Launch System Administration > Administration > Users.
- 2. Select the **System Permission Groups** sub-tab and choose or create your desired permission group. Ensure that the following under the "Access Control" are selected:

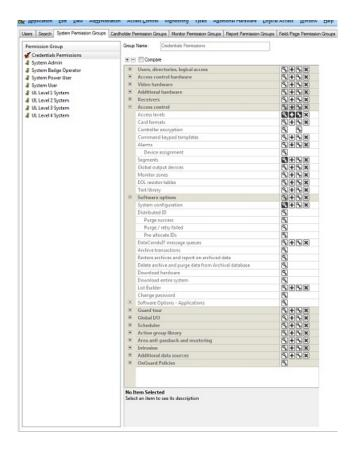
•

- Access Levels: View/Access, Add, and Modify
- Segments: View/Access
- 3. For Software Options:

•

System Configuration: View/Access

This shows what it should look like:

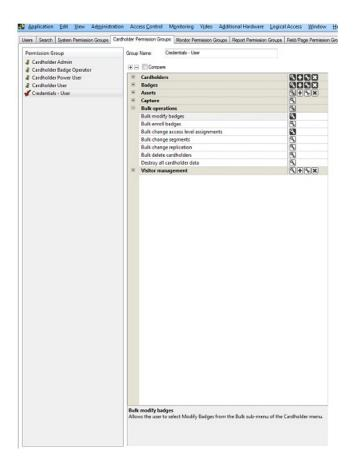


4. Under the Cardholder Permission Groups sub-tab, verify the following:

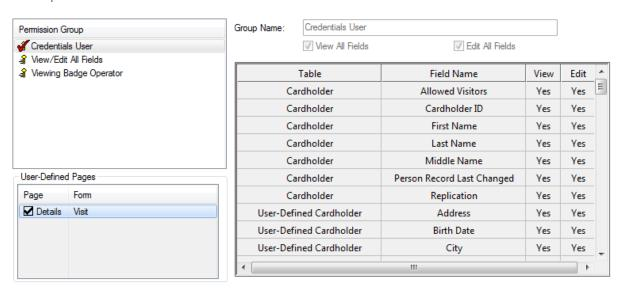
•

- Cardholders: Full rights to View/Access, Add, and Modify
- Badges: Full rights to View/Access, Add, and Modify
- Bulk Operations: Bulk Modify badges View/Access
- Bulk Change access level assignments: View/Access

Here is what it should look like:



5. Click the Report Permission Groups sub-tab. Verify that the group has full view/edit rights. Below is a sample screenshot:



OnGuard 7.3+ Credentials 1.1.47.0+

Additional Information

You might be able to further limit the Field/Page Permission group depending on which fields are used. This might also be true for the Cardholder Permission Group, but this has not been tested.